

# INTREPID EP56 AIR-COOLED PANEL-MOUNTED AIR CONDITIONERS

These units are discontinued, and this information is presented for reference purposes only. Recommended replacement: See Guardian/GuardianX or SlimKool Series or current TrimLine Series.

# **TECHNICAL DATA**

		95/95	Ambient			*		Approx.
	BTU/H	Rating	Temp. ⁰F			Cooling	Heating	Weight
Model	Capacity	BTU/H	Max./Min.	Volts	Hz	Amps	Amps	(lbs)
K2A3C60EP56TR**	30000/24000	28000/22000	131/0	230	60/50	25.5/25.2	15.3	302
K2A3C60EP56BR***	30000/24000	28000/22000	131/0	230	60/50	25.5/25.2	15.3	304

<sup>\*\*</sup> Top Evaporator Air Discharge

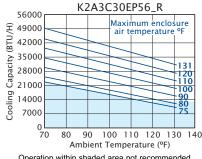
### STANDARD FEATURES

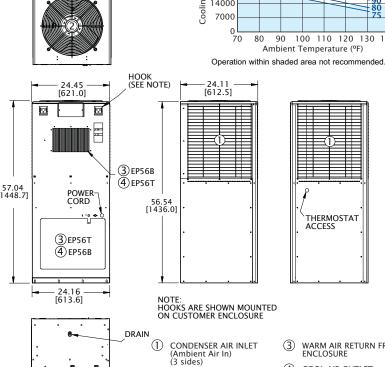
EMI/RFI Suppressor Condenser Blower Speed Controller Crankcase Compressor Heater Heavy-duty Steel Enclosure Available in either top or bottom evaporator air discharge models Low Temperature Control Thermostat NEMA 3R, 12 & 1 Ratings Maintained (UL50) Tamper-resistant hardware Textured Baked Powder Finish **UL/CUL** Recognized Zero ODP Refrigerant

# **ACCESSORIES** AND OPTIONS

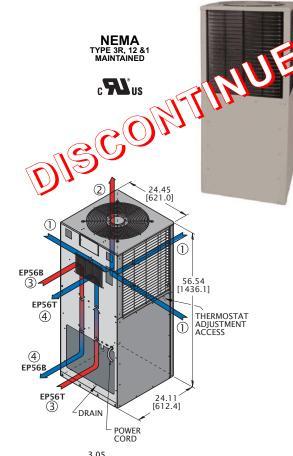
Cooling Effect Detector **Enclosure Heater** Internal Corrosion Protection Remote Thermostat Relay Special paint finishes

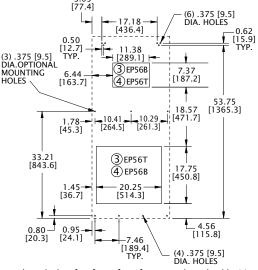
# **PERFORMANCE**





CONDENSER OUTLET





Dimensions, inches [mm], are for reference only and subject to change.

ep56d.qxd (12/21) (CDR: 20369)

<sup>\*\*\*</sup> Bottom Evaporator Air Discharge

WARM AIR RETURN FROM ENCLOSURE

COOL AIR OUTLET TO ENCLOSURE

<sup>\*</sup> Rating shown is for operation at maximum ambient temperature.



# INTREPID EP56 AIR-COOLED PANEL-MOUNTED AIR CONDITIONERS

### **DESCRIPTION**

Air conditioners designed specifically for cooling electronic enclosures that can be used for both indoor and outdoor applications right out of the box!

Expertly designed and crafted, the **INTREPID Series** boasts a stylish appearance with rounded edges and a textured baked powder finish to blend easily with contemporary enclosure designs.

Designed to dramatically reduce noise levels, the unit utilizes and condenser fan speed control and has the compressor located in the evaporator compartment. These features combine with special motors and coils to produce worry free, efficient operation both indoors and outdoors.

Servicability has been made easier by incorporating a "knock-down" sheetmetal design which provides quick access to internal components.

Standard features include heavy duty galvanized steel construction with baked-on powder paint, environmentally friendly refrigerants, thermostatic low temperature control and EMI/RFI Suppressor.

KOOLTRONIC also designs and manufactures a variety of Air Conditioners to meet *unique* specifications. We invite your inquiries about our modification and custom-design capabilities.

#### STANDARD FEATURES

**CLOSED-LOOP COOLING:** The enclosure interior airflow system is isolated from the ambient airflow system. Ambient air can not invade the cool, dehumidified sensitive component compartment.

**MOTORS:** All fan motors are UL/CSA Recognized and include automatic-reset thermal overload protection and double-sealed or double-shielded precision ball bearings. Special permanent lubricants in the tube axial fans perform over a broad temperature range: -20°F [-28.9°C] to 250°F [121.1°C].

**RUGGED CONSTRUCTION:** Precision-engineered heavy gauge steel construction of all cabinets and blowers insures Air Conditioners will stand up under tough applications.

TEXTURED BAKED POWDER FINISH: Durable, baked-on textured beige powder finish is standard. Other finishes are available.

POWER: Available in 230 VAC, 60 Hz.

REFRIGERANT: Zero Ozone Depleting Potential (ODP) R410a Refrigerant is used in all Intrepid EP56 Series Air Conditioners.

LOW TEMPERATURE CONTROL: Thermostatic Low Temperature Control prevents over-cooling and provides energy-efficient operation.

EMI/RFI SUPPRESSOR: EMI/RFI Suppressor minimizes transient line spikes during on/off cycling.

CRANKCASE COMPRESSOR HEATER: 240V heater attached to the compressor crankcase to maintain appropriate temperatures during cold operating conditions.

**CONDENSER BLOWER SPEED CONTROLLER:** A speed control sensing bulb located in the condenser air outlet area switches the condenser fan between minimum and maximum speed based on the ambient temperature. This reduces noise levels, fan cycling, compressor cycling and prevents the unit from freezing.

POWER CORD: All models have six foot [1.8m] (maximum) SJT-type 3-wire power cords.

INSULATION: All cold components, lines and the evaporator compartment are insulated with high-performance insulation for maximum efficiency.

GASKETING: All units are fully gasketed for tight, leakproof installation, in compliance with the NEMA 3R Enclosure Rating.

**QUALITY ASSURANCE:** Refrigeration system components are kept sealed until charged with refrigerant; all brazed joints are thoroughly leak-tested; each unit is functionally tested before shipment.

INSTALLATION: Detailed Installation and Operator's Manual, with drawings, mounting plan and spare parts list is included with each unit.

UL/CUL RECOGNIZED: All Intrepid EP56 models are UL/CUL Recognized.

### **ACCESSORIES AND OPTIONS\*\***

### FACTORY-INSTALLED OPTIONS:

**COOLING EFFECT DETECTOR:** A thermostat is mounted inside the cabinet and attached to a sensor in the warm air return. When the air temperature increases to the set point, a signal is sent to a terminal block. User-installed wiring from the terminal block to local and/or remote warning devices (*light, bell, siren, etc.*) can be for normally open or closed operation.

Append letter "B" to Part No.

ENCLOSURE HEATER: 240V open air heater, used to maintain desired internal enclosure temperature, under cold operating conditions.

Single Heater, append letter "F" to Part No.

**INTERNAL CORROSION PROTECTION:** For corrosive or other hostile environments, special coating material is applied to copper lines, coils and other parts subject to damage.

Append letter "H" to Part No.

**POWER LOSS DELAYED COMPRESSOR START:** Protects the compressor from possible damage due to harmful short cycling, by initiating an "off" period before resumption of normal operation. Generally air conditioners require several minutes off for compressor protection after power interruptions of any type. These power interruptions can include power failures, opening of interlocked access doors, and cases where a thermostat activates the compressor in less than a few minutes. This option is particularly recommended for applications where frequent, brief power failures occur, interlocked cabinet doors are utilized, or where the cabinet internal loads fluctuate across a wide range.

Append letter "Y" to Part No.

SPECIAL PAINT FINISHES\*\*

<sup>\*\*</sup>Contact KOOLTRONIC for information.